

DATA SHEET

FortiAnalyzer

Security-Driven Analytics & Log Management

FortiAnalyzer provides deep insights into advanced threats through **Single-Pane Orchestration, Automation & Response** for your entire attack surface to reduce risks and improve your organization's overall security.

Integrated with **Fortinet's Security Fabric**, FortiAnalyzer simplifies the complexity of analyzing and monitoring new and emerging technologies that have expanded the attack surface, and delivers **end-to-end visibility**, helping you identify and eliminate threats.



Advanced Threat Detection & Correlation

allows Security & Network teams to immediately identify and respond to network security threats across the infrastructure.

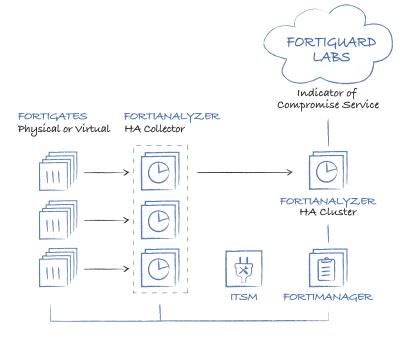


Automated Workflows & Compliance

Reporting provides customizable dashboards, reports and advanced workflow handlers for both Security & Network teams to accelerate workflows & assist with regulation and compliance audits.



Scalable Log Management collects logs from FortiGate, FortiClient, FortiManager, FortiSandbox, FortiMail, FortiWeb, FortiAuthenticator, Generic syslog and others. Deploy as an individual unit or optimized for a specific operation and scale storage based on retention requirements.



Key Features

Security Fabric Analytics

 Event correlation across all logs and real-time anomaly detection, with Indicator of Compromise (IOC) service and threat detection, reducing time-to-detect

Fortinet Security Fabric integration

 Correlates with logs from FortiClient, FortiSandbox, FortiWeb, and FortiMail for deeper visibility and critical network insights

Enterprise-grade high availability

Automatically back-up FortiAnalyzer DB's (up to 4 node cluster)
 that can be geographically dispersed for disaster recovery

Security automation

 Reduce complexity and leverage automation via REST API, scripts, connectors, and automation stitches to expedite security response

Multi-tenancy and administrative domains (ADOMs)

 Separate customer data and manage domains leveraging ADOMs to be compliant and operationally effective

Flexible deployment options & archival storage

 Supports deployment of appliance, VM, hosted or cloud. Use AWS, Azure or Google to archive logs as a secondary storage

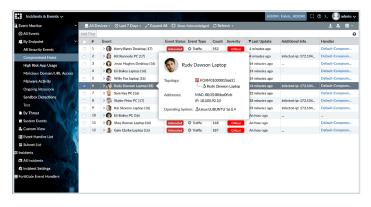
Feature Highlights

Security Operations Center (SOC)

FortiAnalyzer's SOC (Security Operations Center) helps security teams protect networks with real-time log and threat data in the form of actionable views, notifications and reports. Analysts can protect network, web sites, applications, databases, data centers, and other technologies, through centralized monitoring, awareness of threats, events and network activity. The predefined and custom dashboards provide a single-pane-of-glass for easy integration into your Security Fabric. The new FortiSOC service subscription, provides built-in Incident management workflows with playbooks and connectors to simplify the Security Analysts role with enhanced security automation and orchestration.

Incident Detection & Response

FortiAnalyzer's Automated Incident Response capability enables security teams to manage incident life cycle from a single view. Analysts can focus on event management and identification of compromised endpoints through default and customized event handlers with quick detection, automated correlation and connected remediation of Fortinet devices and syslog servers with incident management and playbooks for quick assignment of incidents for analysis. Track timelines and artifacts, with audit history and incident reports, as well as streamlined integration with ITSM platforms helps bridge gaps in your Security Operations Center and reinforces your Security Posture.

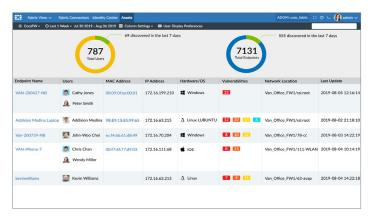


FortiAnalyzer Playbooks

FortiAnalyzer Playbooks boost security teams abilities to simplify efforts and focus on critical tasks. Out of the box playbook templates enable SOC analysts to quickly customize and automate their investigation use cases to respond to compromised hosts, critical intrusions, blocking C&C IPs, and more. Flexible playbook editor for hosts under investigation. FortiAnalyzer also allows analysts to drill down to a playbook to review task execution details and edit playbooks to define custom processes and tasks, and also includes built-in Connectors for playbooks to interact with other Security Fabric devices like FortiOS and EMS.

Indicators of Compromise

The Indicators of Compromise (IOC) service identifies suspicious usage and artifacts observed on a network or in an operations system, determined with high confidence to be a computer intrusion. FortiGuard's IOC subscription provides intelligence information to help security analysts identify risky devices and users based on these artifacts. The IOC package consisting of around 500K IOCs daily and delivers it via our Fortinet Developers Network (FNDN) to our FortiSIEM, FortiAnalyzer, and FortiCloud products. Analysts can also re-scan historical logs for threat hunting and identify threats based on new intelligence, as well as review users' aggregated threat scores by IP addresses, hostname, group, OS, overall threat rating, a location Map View, and a number of threats.



Asset & Identity

Security Fabric assets and identity monitoring and vulnerability tracking provides full SOC visibility and analytics of the attack surface. Assets & Identity visibility and assets classification based on telemetry from NAC. Built-in SIEM module for automated log collection, normalization & correlation. Integrated with FortiSOAR for further incident investigation and threat eradication. Support export of incident data to FortiSOAR through the FortiAnalyzer Connector and API Admin.

Reports

FortiAnalyzer provides 39+ built-in templates that are ready to use, with sample reports to help identify the right report for you. You can generate custom data reports from logs by using the Reports feature. Run reports on-demand or on a schedule with automated email notifications, uploads and an easy to manage calendar view. Create custom reports with the 700+ built-in charts and datasets ready for creating your custom reports, with flexible report formats include PDF, HTML, CSV, and XML.



SD-WAN Monitoring

SD-WAN Dashboards enable customers to instantly see the benefit of applying SD-WAN across multiple WAN interfaces with Event handlers to detect SD-WAN alerts for real-time notification & action. History graphs for WAN link health monitoring: Jitter, Latency and Packet Loss Critical & High severity SD-WAN alerts. New Secure SD-WAN report provides an Executive summary of important SD-WAN metrics, detailed charts and history graphs for SD-WAN link utilization by applications, latency, Packet Loss, Jitter changes and SD-WAN performance statistics.

Log Forwarding for Third-Party Integration

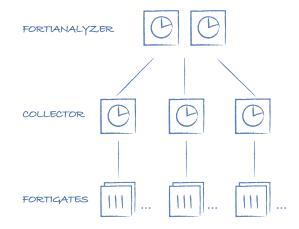
You can forward logs from a FortiAnalyzer unit to another FortiAnalyzer unit, a syslog server, or (CEF) server. The client FortiAnalyzer forwards logs to the server FortiAnalyzer unit, syslog server, or CEF server. In addition to forwarding logs to another unit or server, the client retains a local copy of the logs, which are subject to the data policy settings for archived logs. Logs are forwarded in real-time or near real-time as they are received.

Multi-Tenancy with Flexible Quota Management

Time-based archive/analytic log data policy per Administrative Domain (ADOM), automated quota management based on the defined policy, and trending graphs to guide policy configuration and usage monitoring.

Analyzer-Collector Mode

You can deploy in Analyzer mode and Collector mode on different FortiAnalyzer units and make the units work together to improve the overall performance of log receiving, analysis, and reporting. When FortiAnalyzer is in Collector mode, its primary task is forwarding logs of the connected devices to an Analyzer and archiving the logs. The Analyzer off-loads the log-receiving task to the Collector so that the Analyzer can focus on data analysis and report generation. This maximizes the Collector's log receiving performance.



Virtual Machines

FortiAnalyzer-VM-S

The new FortiAnalyzer Subscription license model consolidates the VM product SKU and the FortiCare Support SKU, as well as IOC and FortiAnalyzer SOC (SOAR/SIEM) services into one single SKU, to simplify the product purchase, upgrade and renewal.

The FortiAnalyzer S-Series SKUs come in stackable 5, 50 and 500 GB/Day logs licenses, so that multiple units of this SKU can be purchased at a time to increase the number of GB/Day logs. This SKU can also be purchased together with other FAZ VM-S SKUs to expand the total number of GB/Day logs.

FortiAnalyzer-VM

FortiAnalyzer-VM integrates network logging, analysis, and reporting into a single system, delivering increased knowledge of security events throughout a network. Utilizing virtualization technology, FortiAnalyzer-VM is a software-based version of the FortiAnalyzer hardware appliance and is designed to run on many virtualization platforms. It offers all the features of the FortiAnalyzer hardware appliance.

FortiAnalyzer-VM provides organizations with centralized security event analysis, forensic research, reporting, content archiving, data mining, malicious file quarantining and vulnerability assessment. Centralized collection, correlation and analysis of geographically and chronologically diverse security data from Fortinet and third-party devices deliver a simplified, consolidated view of your security posture.

Specifications

FORTIANALYZER VIRTUAL APPLIANCES	FAZ-VM-BASE	FAZ-VM-GB1	FAZ-VM-GB5	FAZ-VM-GB25	FAZ-VM-GB100	FAZ-VM-GB500	FAZ-VM-GB2000
Capacity and Performance							
GB/Day of Logs	1 incl.*	+1	+5	+25	+100	+500	+2,000
Storage Capacity	500 GB	+500 GB	+3 TB	+10 TB	+24 TB	+48 TB	+100 TB
Devices/VD0Ms (Maximum)	10,000	10,000	10,000	10,000	10,000	10,000	10,000
FortiGuard Indicator of Compromise (IOC)	Ø	Ø	Ø	lacksquare	Ø	igoremsize	Ø
Hypervisor Requirements							
Hypervisor Support	VMware ESX/ESXi 5.0/5.1/5.5/6.0/6.5/6.7, Microsoft Hyper-V 2008 R2/2012/2012 R2/2016, Citrix XenServer 6.0+ and Open Source Xen 4.1+, KVM on Redhat 6.5+ and Ubuntu 17.04, Nutanix AHV (AOS 5.10.5), Amazon Web Services (AWS), Microsoft Azure, Google Cloud (GCP), Oracle Cloud Infrastructure (OCI), Alibaba Cloud (AliCloud)						
Network Interface Support (Minimum / Maximum)	1/4						
vCPUs (Minimum / Maximum)	2 / Unlimited						
Memory Support (Minimum / Maximum)	4 GB / Unlimited						



FORTIANALYZER APPLIANCES	FORTIANALYZER 200F	FORTIANALYZER 300F	FORTIANALYZER 400E	
Capacity and Performance				
B/Day of Logs	100	150	200	
nalytic Sustained Rate (logs/sec)*	3000	4500	6,000	
Collector Sustained Rate (logs/sec)*	4500	6,750	9,000	
Devices/VDOMs (Maximum)	150	180	200	
Max Number of Days Analytics**	40	28	30	
ptions Supported				
ortiGuard Indicator of Compromise (IOC)	⊘			
lardware Specifications				
Form Factor (supports EIA/non-EIA standards)	1 RU Rackmount	1 RU Rackmount	1 RU Rackmount	
otal Interfaces	2 x RJ45 GE	2 x RJ45 GE, 2 x SFP	4 x GE	
Storage Capacity	4 TB (1 x 4 TB)	8 TB (2 x 4 TB)	12 TB (4 x 3 TB)	
Jsable Storage (After RAID)	4 TB	4 TB	6 TB	
Removable Hard Drives	No	No	Ø	
AID Levels Supported	N/A	RAID 0/1	RAID 0/1/5/10	
AAID Type	N/A	Software	Software	
efault RAID Level	N/A	1	10	
Redundant Hot Swap Power Supplies	No	No	No	
limensions				
leight x Width x Length (inches)	1.75 x 17.0 x 15.0	1.75 x 17.0 x 15.0	1.7 x 17.2 x 19.8	
leight x Width x Length (cm)	4.4 x 43.2 x 38.1	4.4 x 43.2 x 38.0	4.3 x 43.7 x 50.3	
Veight Veight	17.1 lbs (7.8 kg)	18.9 lbs (8.6 kg)	31 lbs (14.1 kg)	
invironment				
C Power Supply	100-240V AC, 60-50 Hz	100–240V AC, 60–50 Hz	100-240V AC, 60-50 Hz	
ower Consumption (Average / Maximum)	49W / 114 W	65W / 130 W	93W / 133 W	
eat Dissipation	390 BTU/h	445 BTU/h	456 BTU/h	
perating Temperature	32-104° F (0-40° C)	32-104° F (0-40° C)	41-95°F (5-35°C)	
torage Temperature	95–158° F (-35–70° C)	95–158° F (-35–70° C)	-40-140°F (-40-60°C)	
lumidity	20 to 90% non-condensing	20 to 90% non-condensing	8 to 90% non-condensing	
perating Altitude	Up to 7,400 ft (2,250 m)	Up to 7,400 ft (2,250 m)	Up to 9,842 ft (3,000 m)	
ompliance				
Safety Certifications	FCC Part 15 Class A, RCM, VCCI, CE, UL/cUL, CB	FCC Part 15 Class A, RCM, VCCI, CE, UL/cUL, CB	FCC Part 15 Class A, RCM, VCCI, C UL/cUL, CB	

^{*} Sustained Rate - maximum constant log message rate that the FAZ platform can maintain for minimum 48 hours without SQL database and system performance degradation. **is the max number of days if receiving logs continuously at the sustained analytics log rate. This number can increase if the average log rate is lower.



Specifications







FORTIANALYZER APPLIANCES	FORTIANALYZER 800F	FORTIANALYZER 1000F	FORTIANALYZER 2000E	
Capacity and Performance				
GB/Day of Logs	300	660	1,000	
Analytic Sustained Rate (logs/sec)*	8,250	20,000	30,000	
Collector Sustained Rate (logs/sec)*	12,000	30,000	45,000	
Devices/VD0Ms (Maximum)	800	2000	2,000	
Max Number of Days Analytics**	30	34	30	
Options Supported				
FortiGuard Indicator of Compromise (IOC)			⊘	
Hardware Specifications				
Form Factor (supports EIA/non-EIA standards)	1 RU Rackmount	2 RU Rackmount	2 RU Rackmount	
Total Interfaces	4 x GE, 2 x SFP	2 x 10GbE RJ45, 2 x 10GbE SFP+	4 x GE, 2 x SFP+	
Storage Capacity	16 TB (4 x 4 TB)	32 TB (8 x 4 TB)	36 TB (12 x 3 TB)	
Usable Storage (After RAID)	8 TB	8 TB 24		
Removable Hard Drives	Ø	⊘		
RAID Levels Supported	RAID 0/1/5/10	RAID 0/1/5/6/10/50/60	RAID 0/1/5/6/10/50/60	
RAID Type	Hardware / Hot Swappable	Hardware / Hot Swappable	Hardware / Hot Swappable	
Default RAID Level	10	50	50	
Redundant Hot Swap Power Supplies	Optional			
Dimensions				
Height x Width x Length (inches)	1.75 x 17.44 x 22.16	3.5 x 17.2 x 25.6	3.5 x 17.2 x 25.6	
Height x Width x Length (cm)	4.4 x 44.3 x 56.3	8.9 x 43.7 x 65.0	8.9 x 43.7 x 64.8	
Weight	28.6 lbs (13.0 kg)	34 lbs (15.42 kg)	58 lbs (26.3 kg)	
Environment				
AC Power Supply	100-240V AC, 60-50 Hz	100-240V AC, 60-50 Hz	100–240V AC, 60–50 Hz	
Power Consumption (Average / Maximum)	108W / 186 W	108W / 186 W 192.5W / 275 W		
Heat Dissipation	634 BTU/h	920 BTU/h	1840 BTU/h 50-95°F (10-35°C)	
Operating Temperature	32-104° F (0-40° C)	32–104° F (0–40° C) 50–95°F (10 – 35°C)		
Storage Temperature	95–158° F (-35–70° C)	95–158° F (-35–70° C) -40–140°F (-40–60°C)		
Humidity	20 to 90% non-condensing			
Operating Altitude	Up to 7,400 ft (2,250 m)	Up to 7,400 ft (2,250 m)	Up to 7,400 ft (2,250 m)	
Compliance				
Safety Certifications	FCC Part 15 Class A, RCM, VCCI, CE, UL/cUL, CB	FCC Part 15 Class A, RCM, VCCI, CE, UL/cUL, CB	FCC Part 15 Class A, C-Tick, RCM, CE, UL/cUL, CB	

^{*} Sustained Rate - maximum constant log message rate that the FAZ platform can maintain for minimum 48 hours without SQL database and system performance degradation.
**is the max number of days if receiving logs continuously at the sustained analytics log rate. This number can increase if the average log rate is lower.

Specifications







FORTIANALYZER APPLIANCES	FORTIANALYZER 3000F	FORTIANALYZER 3500G	FORTIANALYZER 3700F	
Capacity and Performance				
GB/Day of Logs	3,000	5,000	8,300	
Analytic Sustained Rate (logs/sec)*	42,000	60,000	100,000	
Collector Sustained Rate (logs/sec)*	60,000	90,000	150,000	
Devices/VDOMs (Maximum)	4,000	10,000	10,000	
Max Number of Days Analytics**	30	38	60	
Options Supported				
FortiGuard Indicator of Compromise (IOC)			igstar	
Hardware Specifications				
Form Factor (supports EIA/non-EIA standards)	3 RU Rackmount	4 RU Rackmount	4 RU Rackmount	
Total Interfaces	4 x GE, 2 x SFP+	2 x GbE RJ45, 2 x SFP28	2 x SFP+, 2 x 1GE	
Storage Capacity	48 TB (16 x 3 TB – 48 TB max)	96 TB (24 x 4 TB)	240 TB (60 x 4 TB SAS HDDs)	
Usable Storage (After RAID)	42 TB	80	216 TB	
Removable Hard Drives		Ø		
RAID Levels Supported	RAID 0/1/5/6/10/50/60	RAID 0/1/5/6/10/50/60	RAID 0/1/5/6/10/50/60	
RAID Type	Hardware / Hot Swappable	Hardware / Hot Swappable	Hardware / Hot Swappable	
Default RAID Level	50	50	50	
Redundant Hot Swap Power Supplies			✓ ***	
Dimensions				
Height x Width x Length (inches)	5.2 x 17.2 x 25.5	7.0 x 17.2 x 26.0	7 x 17.2 x 30.2	
Height x Width x Length (cm)	13.2 x 43.7 x 64.8	17.8 x 43.7 x 66.0	17.8 x 43.7 x 76.7	
Weight	76 lbs (34.5 kg)	90.75 lbs (41.2 kg)	118 lbs (53.5Kg)	
Environment				
AC Power Supply	100-240V AC, 50-60 Hz	100-240 VAC, 60-50 Hz	2000W AC	
Power Consumption (Average / Maximum)	449W / 541 W for 12 HDD	629.5 W / 677.3W	850W / 1423.4 W	
Heat Dissipation	1846.5 BTU/h	2345.07 BTU/h	4858 BTU/h	
Operating Temperature	50-95°F (10-35°C)	41–95°F (5–35°C)	50-95°F (10-35°C)	
Storage Temperature	-40–158°F (-40–70°C)	-40-140°F (-40-60°C)	-40-158°F (-40-70°C)	
Humidity	8 to 90% non-condensing	8% to 90% (non-condensing)	8% to 90% (non-condensing)	
Operating Altitude	Up to 7,400 ft (2,250 m)	Up to 7,400 ft (2,250 m)	Up to 7,000 ft (2133 m)	
Compliance				
Safety Certifications	FCC Part 15 Class A, RCM, VCCI, CE, UL/cUL, CB			

^{*} Sustained Rate - maximum constant log message rate that the FAZ platform can maintain for minimum 48 hours without SQL database and system performance degradation.

** is the max number of days if receiving logs continuously at the sustained analytics log rate. This number can increase if the average log rate is lower.

*** 3700F must connect to a 200V - 240V power source.



Order Information

Product	SKU	Description
FortiAnalyzer 200F	FAZ-200F	Centralized log and analysis appliance — 2 x RJ45 GE, 4 TB storage, up to 100 GB/day of logs.
FortiAnalyzer 300F	FAZ-300F	Centralized log and analysis appliance — 2 x RJ45 GE, 8 TB storage, up to 150 GB/day of logs.
FortiAnalyzer 400E	FAZ-400E	Centralized log and analysis appliance — 4 x GE RJ45, 12 TB storage, up to 200 GB/day of logs.
FortiAnalyzer 800F	FAZ-800F	Centralized log and analysis appliance — 4 x GE, 2 x SFP, 16 TB storage, up to 300 GB/day of logs.
FortiAnalyzer 1000F	FAZ-1000F	Centralized log and analysis appliance — 2 x 10GE RJ45, 2 x 10GbE SFP+, 32 TB storage, dual power supplies, up to 660 GB/day of logs.
FortiAnalyzer 2000E	FAZ-2000E	Centralized log and analysis appliance — 4 x GE RJ45, 2 x SFP+, 36 TB storage, dual power supplies, up to 1,000 GB/day of logs.
FortiAnalyzer 3000F	FAZ-3000F	Centralized log and analysis appliance — 4 x GE RJ45, 2 x SFP+, 48 TB storage, dual power supplies, up to 3,000 GB/day of logs.
FortiAnalyzer 3500G	FAZ-3500G	Centralized log and analysis appliance — 2 x GbE RJ45, 2 x SFP28, 96 TB storage, dual power supplies, up to 5,000 GB/day of logs.
FortiAnalyzer 3700F	FAZ-3700F	Centralized log and analysis appliance — 2 x SFP+, 2 x 1GE slots, 240 TB storage, up to 8,300 GB/day of logs.
FortiAnalyzer-VM	FAZ-VM-BASE	Base license for stackable FortiAnalyzer-VM; 1 GB/Day of Logs and 500 GB storage capacity. Unlimited GB/Day when used in collector mode only. Designed for all supported platforms.
	FAZ-VM-GB1	Upgrade license for adding 1 GB/Day of Logs and 500 GB storage capacity.
	FAZ-VM-GB5	Upgrade license for adding 5 GB/day of logs and 3 TB storage capacity.
	FAZ-VM-GB25	Upgrade license for adding 25 GB/day of logs and 10 TB storage capacity.
	FAZ-VM-GB100	Upgrade license for adding 100 GB/day of logs and 24 TB storage capacity.
	FAZ-VM-GB500	Upgrade license for adding 500 GB/day of logs and 48 TB storage capacity.
	FAZ-VM-GB2000	Upgrade license for adding 2 TB/Day of Logs and 100 TB storage capacity.
FortiAnalyzer-VM Subscription License with Support	FC1-10-AZVMS-431-01-DD	Central Logging & Analytics subscription for 5 GB/Day logs. Include 24x7 FortiCare support, IOC, SOAR/SIEM services.
	FC2-10-AZVMS-431-01-DD	Central Logging & Analytics subscription for 50 GB/Day logs. Include 24x7 FortiCare support, IOC, SOAR/SIEM services.
	FC3-10-AZVMS-431-01-DD	Central Logging & Analytics subscription for 500 GB/Day logs. Include 24x7 FortiCare support, IOC, SOAR/SIEM services.
FortiAnalyzer - Backup to Cloud Service	FC-10-FAZ00-286-02-DD	1 year subscription to FortiAnalyzer storage connector service for 10TB data transfer to public cloud.
FortiGuard Indicator of Compromise (IOC) Subscription	FC-10-[Model code] -149-02-DD	1 Year Subscription license for the FortiGuard Indicator of Compromise (IOC).
Enterprise Protection Bundle	FC-10-[Model code]-432-02-DD	Enterprise Protection (24x7 FortiCare plus Indicators of Compromise Service and SOC Subscription license)
FortiAnalyzer SOC Subscription	FC-10-[Model code]-335-02-DD	Subscription license for the FortiAnalyzer SOC component



www.fortinet.com

Copyright © 2020 Fortinet, Inc., All rights reserved. Fortinet®, FortiCare® and FortiGuard®, and certain other marks are registered trademarks of Fortinet, Inc., and other Fortinet names herein may also be registered and/or common law trademarks of Fortinet. All other product or company names may be trademarks of their respective owners. Performance and other metrics contained herein were attained in internal lab tests under ideal conditions, and actual performance and other results may vary. Network variables, different network environments and other conditions may affect performance results. Nothing herein represents any binding commitment by Fortinet, and Fortinet disclaims all warranties, whether express or implied, except to the extent Fortinet enters a binding written contract. spinged by Fortinet's General Coursel, with a purchaser that expressly warrants that the identified product will perform according to certain expressly-identified performance metrics and, in such event, only the specific performance metrics expressly identified in such binding written contract shall be binding on Fortinet. For absolute clarity, any such warranty will be limited to performance in the same ideal conditions as in Fortinet's internal lab tests. Fortinet disclaims in full any covenants, representations, and guarantees pursuant hereto, whether express or implied. Fortinet reserves the right to change, modify, transfer, or otherwise revise this publication without notice, and the most current version of the publication shall be applicable.

FST-PROD-DS-FAZ FAZ-DAT-R55-202006